# AMT-A0437 6 GHz to 8 GHz Low Noise Amplifier with flat gain

Data Sheet



# **Features**

- 6 GHz to 8 GHz Frequency Range
- Typical Noise Figure 1.4 dB
- Gain 27 dB typical 25 dB minimum
- Gain Flatness < ± 0.8 dB typical ± 1.2 dB max</li>
- P1dB +12 dBm typical
- VSWR 1.8:1 typical
- Internally Regulated
- Operates from a Single Supply
- Unconditionally stable



# Description

The AMT-A0437 is a Low Noise amplifier with low noise figure and flat gain over the full frequency range. The performance is achieved through the use of AMTI's proprietary technology. The amplifier I/Os are Internally matched to 50 Ohms . The AMT-A0437 is ideal for use as Front End of receiver system, or where amplification is required without adding excessive noise in a Hi-Rel communications system for Commercial or Military applications

# **Applications**

- Receiver front end,
- Radar
- · Communication systems
- Microwave Radio systems
- Test Equipment

## MAXIMUM RATINGS<sup>1</sup>

Parameter	Symbol	Units	MIN	MAX
Operating Temperature - Case	T <sub>MO</sub>	° C	-40	+85
Storage Temperature - Case	T <sub>MS</sub>	° C	-40	+100
RF Input power (CW)	Pin	dBm		+15
Die T <sub>Junction</sub>	TJ	° C		+150
Positive Supply Voltage	V <sub>+SS</sub>	V		+15

### Do NOT apply DC to RF ports

### Must be attached to proper Heat Sink

<sup>1.</sup>Stresses above those listed under "Absolute Maximum Rating" may cause permanent damage to the device. This is a stress rating only and functional operation of the device at these or any other conditions above those indicated in the operational sections of this specification is not implied. Exposure to absolute maximum rating conditions for extended periods may affect device reliability.

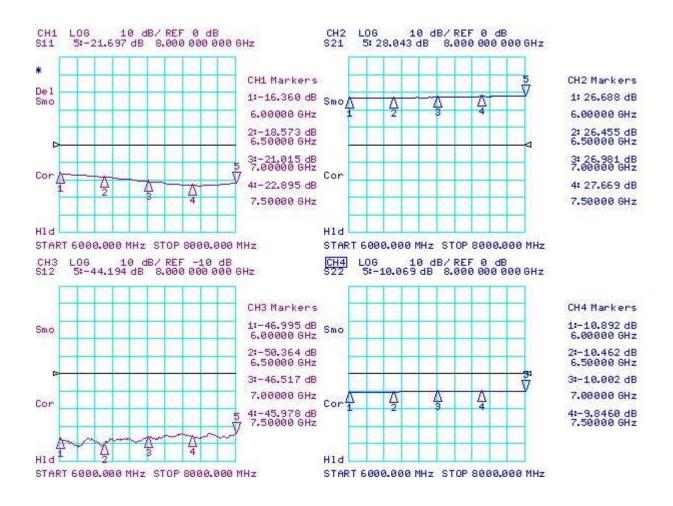
# **ELECTRICAL SPECIFICATIONS @ 23°C**

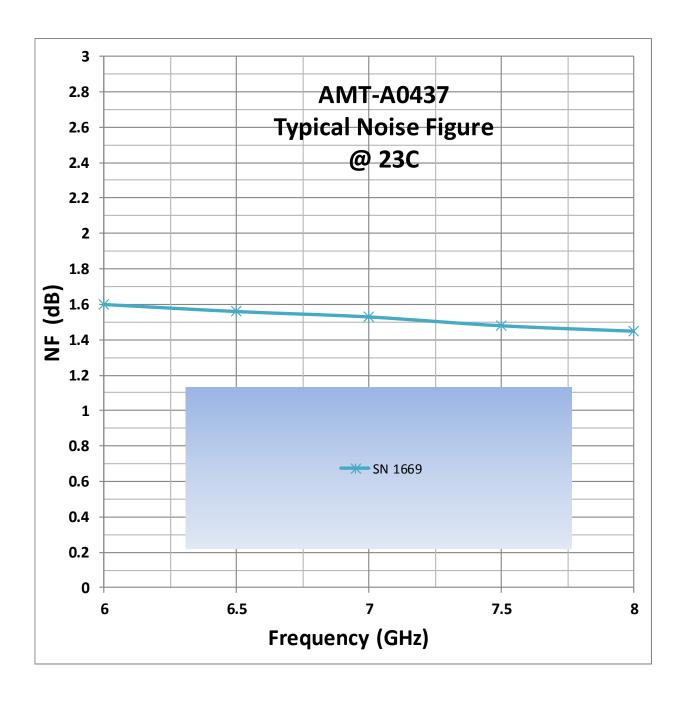
Parameter	Conditions	Units	MIN	Typical	MAX
Frequency Range		GHz	6		8
Gain	Small Signal	dB	25	27	
Gain Flatness		dB		±0.8	±1.2
Input Power	CW, without damage	dBm	+15		
Output Power (P1dB)	1 dB compression point @ 7 GHz	dBm	+10	+12.5	
OIP3	OPI3 @ 7 GHz Two tone F1-F2= 10MHz	dB		22	
Noise Figure		dB		1.4	1.7
RF Input Impedance	Reference to 50 ohms VSWR			1.5:1	2.0:1
RF Output Impedance	Reference to 50 ohms			1.8:1	2.3:1
Supply Voltage Positive:		٧		+8	
Supply Current Positive:		mA		50	100

Customized configurations of the above specifications are available

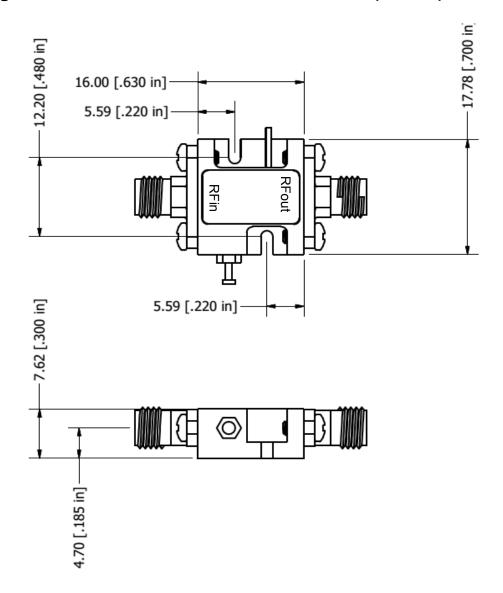
<sup>1/</sup> Unconditional Stability
2/Measured with Agilent/HP equipment standard manufacturer variations apply

## Typical Performance S-Parameters @ 23C





# Package Outline: M088 SMA Connectorized mm(inches)



Housing: Aluminum Gold over Nickel plated Removable SMA and Ground Slug

Model Number	Description	Hermeticity	Package
AMT-A0437	SMA Female	Non-Hermetic	Outline: M088

Contact us for custom configurations and special requirements.

Our highly experienced team of engineers can quickly identify and implement innovative solutions using latest technology to improve performance and reduce cost.


- Add additional functionality: Input limiter, Temperature compensation, Amplitude/Phase matching, Amplitude/Phase Tracking, Automatic Gain control, Gain sloping, Bypass path, Specific supply voltage, Regulation, Power detector, Health status, and others
- Integrated: Filters, Switches, Limiter, Digital attenuator, Phase shifter, Microcontroller, Multiple amplifiers, Switch matrix, Comb generators and others
- Mechanical: Custom packages Surface Mount, Connectorized, Waveguide, Carrier, Drop-in, Hermetic and others

Agile Microwave Technology Inc is the logical choice for all your commercial or military RF/Microwave components/module requirements.

## **Contact Information:**

**701 Cascade Pointe Lane** Cary, NC 27513

ISO 9001:2015 Certified Company



Phone: (984) 228-8001 info@agilemwt.com www.agilemwt.com

AMTI reserves the right to change at any time without notice the design, specifications, function/form or availability of its products described herein. The buyer/customer has the responsibility to validate the performance for their applications. No liability is assumed as result of use of this datasheet or product and no patent licenses are implied. AMTI reserves all rights.