## AMT-A0308 0.4 GHz to 6 GHz Low Noise Medium Power & Low EMI Leakage Amplifier

Data Sheet

#### **Features**

- 0.4 GHz to 6 GHz Frequency Range
- Gain 38 dB typ
- Gain Flatness < ± 0.8 dB typ ± 1.5 db max</li>
- Typical Noise Figure < 1.5 dB 2.3 dB max</li>
- +25.5 dBm P1dB Typical, +25 dBm min
- Internally Regulated
- High EMI performance
   DC to RF leakage –90 dBc typ –70 dBc max
- Operates from a Single +12V Supply
- Unconditionally Stable
- State-of-the-Art GaAs Technology



The AMT-A0308 is a Broadband Low Noise amplifier with medium power and low EMI leakage over the full frequency range. The performance is achieved through the use of AM-TI's proprietary technology. The amplifier I/Os are Internally matched to 50 Ohms . The AMT-A0308 is ideal for use in communication system, or where amplification is required without adding excessive noise in a Hi-Rel communications



- Communication systems
- Microwave Radio systems
- Test Equipment
- Point to Point Radios

### MAXIMUM RATINGS<sup>1</sup>

#### Do NOT apply DC to RF Input

Parameter	Symbol	Units	MIN	MAX
Operating Temperature - Case	T <sub>MO</sub>	° C	-40	+85
Storage Temperature - Case	T <sub>MS</sub>	° C	-54	+95
RF Input power (CW)	Pin	dBm		+12
Die T <sub>Junction</sub>	TJ	° C		+150
Positive Supply Voltage	V <sub>+SS</sub>	V		+16

<sup>1.</sup>Stresses above those listed under "Absolute Maximum Rating" may cause permanent damage to the device. This is a stress rating only and functional operation of the device at these or any other conditions above those indicated in the operational sections of this specification is not implied. Exposure to absolute maximum rating conditions for extended periods may affect device reliability.



Microwave Technology Inc

### **ELECTRICAL SPECIFICATIONS @ 23°C**

Parameter	Conditions	Units	MIN	Typical	MAX
Frequency Range		GHz	0.4		6
Gain	Small Signal	dB	30	38	40
Gain Flatness		dB		±0.8	±1.5
Input Power	CW, without damage	dBm	+12		
Output Power (P1dB) <sup>2</sup>	1 dB compression point @ 4 GHz	dBm	25	25.5	
Noise Figure	Above 500 MHz	dB		1.5	2.3
RF Input Impedance	Reference to 50 ohms VSWR			1.8:1	2:1
RF Output Impedance	Reference to 50 ohms			1:8:1	2.3:1
EMI Leakage	DC supply pin to RFout	dBc	-70		
Supply Voltage Positive:		V		+12 +15	
Supply Current Positive:		mA		200	350

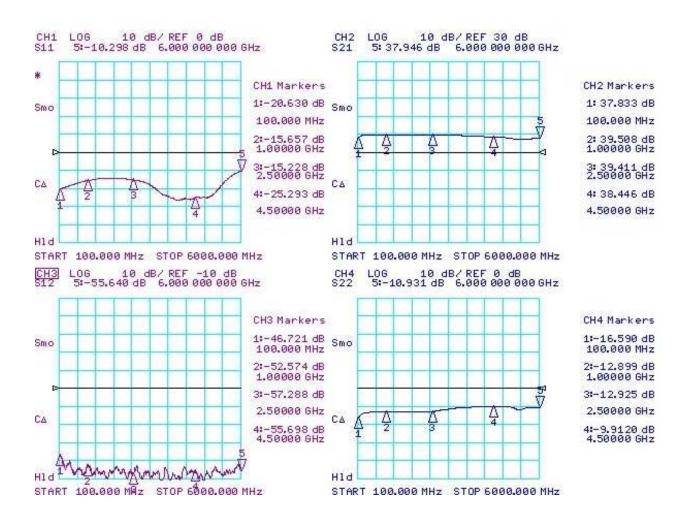
Notes: 1/ Unconditional Stability

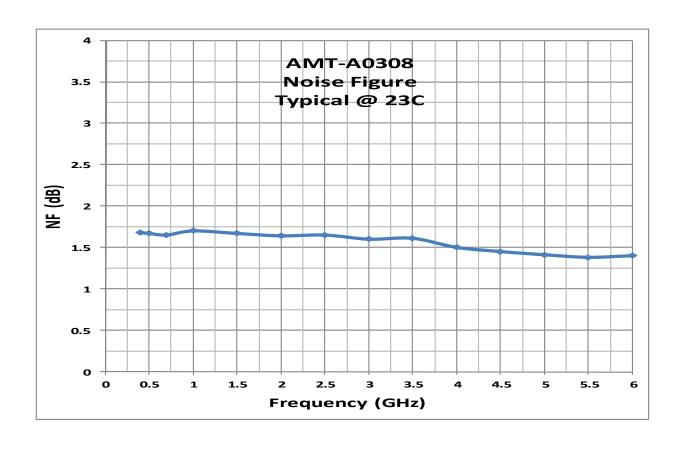
2/ Above 500 MHz

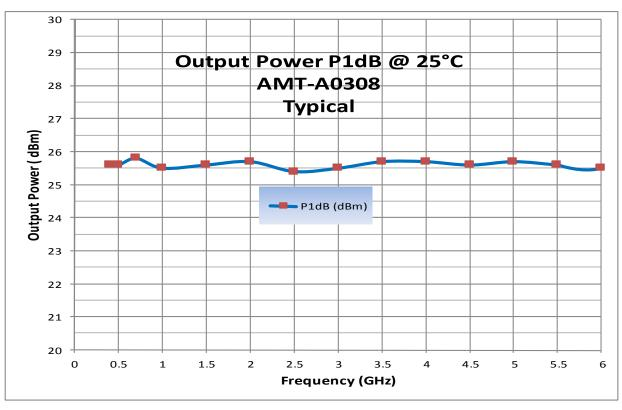
High EMI shielding
Measured NF has standard (Agilent/HP equipment) uncertainty of 0.15 dB

Customized configurations of the above specifications are available

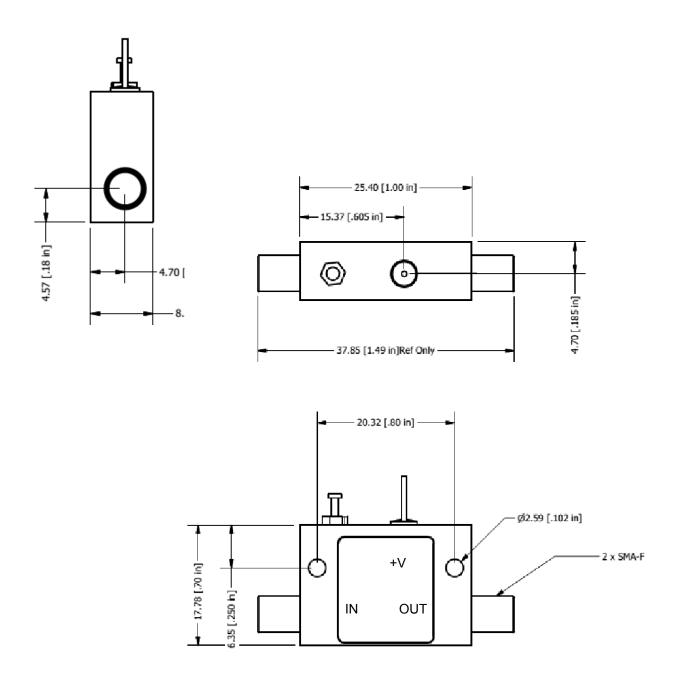
# Typical S-Parameters @ 25C







# Package Outline: SMA-F Connectorized mm [Inches]



Model Number	Description	Hermeticity	Package
AMT-A0308	SMA Female Non-removable	Non-Hermetic	Outline: M101

Contact us for custom configurations and special requirements.

Our highly experienced team of engineers can quickly identify and implement innovative solutions using latest technology to improve performance and reduce cost.

- Add additional functionality: Input limiter, Temperature compensation, Amplitude/Phase matching, Amplitude/Phase Tracking, Automatic Gain control, Gain sloping, Bypass path, Specific supply voltage, Regulation, Power detector, Health status, and others
- Integrated: Filters, Switches, Limiter, Digital attenuator, Phase shifter, Microcontroller, Multiple amplifiers, Switch matrix, Comb generators and others
- Mechanical: Custom packages Surface Mount, Connectorized, Waveguide, Carrier, Drop-in, Hermetic and others

Agile Microwave Technology Inc is the logical choice for all your commercial or military RF/Microwave components/module requirements.

#### **Contact Information:**

701 Cascade Pointe Lane Cary, NC 27513

ISO 9001:2015 Certified Company



Phone: (984) 228-8001 info@agilemwt.com www.agilemwt.com

AMTI reserves the right to change at any time without notice the design, specifications, function/form or availability of its products described herein. The buyer/customer has the responsibility to validate the performance for their applications. No liability is assumed as result of use of this datasheet or product and no patent licenses are implied. AMTI reserves all rights. The housings may have some visible scratches, stains and epoxy resin.